BASL Daily Market Commentary

Monday, June 10, 2019

Hadi mansion (7th floor) 2, Dilkusha Commercial Area, Dhaka-1000 info@basl-bd.com. Tel- 9515826-2, www.basl-bd.com



Today's Market View

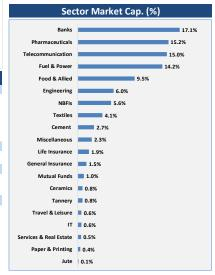
The DSE broad Index- DSEX closed in green today. The benchmark index increased by 28.6 points or 0.5% and closed at 5431.6 points today. The blue-chip index DS30 and the shariah based index DSES both closed in green, closing to 1901.7 and 1232.0 respectively. Turnover stood at BDT million 4849 (USD 58.4 million), about 59.15% higher than the previous trading session's value. Most of the sectors witnessed bullish performance today. Fuel & Power Sector was the highest gainer Sector (+2.0%) followed by Food & Allied sector (2.0%), Textiles sector (+1.8%) and Cement Sector (+1.5%) respectively whereas Banks Sector (-0.9%) was the highest loser followed by NBFIs Sector (-0.7%) and Life Insurance Sector (-0.4%) respectively. UPGDCL (+3.3%) was the highest traded share with a turnover of BDT 233.6 million followed by KPCL (+6.7%) and BRACBANK (-0.5%) respectively. Banks sector has highest turnover of 17.1% in the market. SEMLFBSLGF (+11.0%) was the today's top gainer while AIBL1STIMF (-9.8%) was the top loser today.

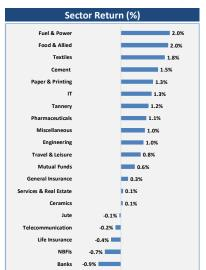


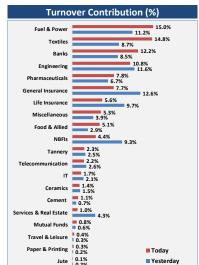
Market Summary

| Index | | | Today | Last day | Change | Change (%) | YTD Change (%) |
|--------------|----------|-------|----------|----------|-----------------|------------|----------------|
| DSEX | | | 5431.6 | 5403.0 | 28.6 | 0.5% | -13.0% |
| DSES | | | 1232.0 | 1220.1 | 11.9 | 1.0% | -11.4% |
| DS30 | | | 1901.7 | 1889.0 | 12.6 | 0.7% | -16.7% |
| Total S | crips | | Advanc | ed | Declined | Unchar | iged |
| 330 |) | | 210 | | 102 | 39 | |
| Market Indic | ators | Today | Last day | | | Today | Last day |
| Market PE | | 14.21 | 14.12 | | Market RSI (14) | 63.34 | 60.86 |
| Market Stati | stics | | | Today | Last day | Change | Change (%) |
| Market Cap | Mn BDT | | 3, | 990,652 | 3,967,430 | 23,221 | 0.59% |
| iviarket Cap | Mn USD | | | 48,080 | 47,800 | 280 | 0.35% |
| Turnover | Mn BDT | | | 4,849 | 3,047 | 1,802 | 59.15% |
| | Mn USD | | | 58.4 | 36.7 | 21.7 | 55.15% |
| Volume | Mn Share | es | | 131.1 | 90.8 | 40.3 | 44% |

| Sector Review | | | | | | | | |
|------------------------|----------------|---------------|-----------------------|----------------|------------|--------------------|-------------|---------|
| Sector Index | No. of Company | Turnover (mn) | (%) of Total Turnover | Turnover ∆ (%) | M.Cap (mn) | (%) of Total M.Cap | M.Cap Δ (%) | P/E (x) |
| Banks | 30 | 524.4 | 12.2% | 109.3% | 576,523 | 17.1% | -0.9% | 9.7 |
| Cement | 7 | 48.4 | 1.1% | 124.9% | 92,323 | 2.7% | 1.5% | 28.0 |
| Ceramics | 5 | 58.9 | 1.4% | 32.8% | 26,742 | 0.8% | 0.1% | 22.4 |
| Engineering | 36 | 462.6 | 10.8% | 35.0% | 202,366 | 6.0% | 1.0% | 17.6 |
| Food & Allied | 17 | 220.1 | 5.1% | 154.6% | 321,061 | 9.5% | 2.0% | 11.8 |
| Fuel & Power | 19 | 643.3 | 15.0% | 94.0% | 477,722 | 14.2% | 2.0% | 13.1 |
| General Insurance | 35 | 330.6 | 7.7% | -11.6% | 48,878 | 1.5% | 0.3% | 12.7 |
| IT | 8 | 71.3 | 1.7% | 13.7% | 20,166 | 0.6% | 1.3% | 20.6 |
| Jute | 3 | 5.3 | 0.1% | -6.5% | 3,822 | 0.1% | -0.1% | 69.9 |
| Life Insurance | 12 | 239.8 | 5.6% | -16.4% | 63,234 | 1.9% | -0.4% | n/m |
| Miscellaneous | 13 | 229.0 | 5.3% | 96.7% | 79,146 | 2.3% | 1.0% | 21.4 |
| Mutual Funds | 37 | 36.1 | 0.8% | 96.6% | 34,122 | 1.0% | 0.6% | 12.2 |
| NBFIs | 23 | 187.2 | 4.4% | -31.8% | 188,506 | 5.6% | -0.7% | 20.4 |
| Paper & Printing | 3 | 11.4 | 0.3% | 138.3% | 13,820 | 0.4% | 1.3% | 38.7 |
| Pharmaceuticals | 31 | 333.3 | 7.8% | 68.2% | 512,535 | 15.2% | 1.1% | 17.8 |
| Services & Real Estate | 4 | 42.0 | 1.0% | -67.0% | 17,983 | 0.5% | 0.1% | 17.5 |
| Tannery | 6 | 97.5 | 2.3% | 33.3% | 26,070 | 0.8% | 1.2% | 33.7 |
| Telecommunication | 2 | 94.2 | 2.2% | 20.9% | 503,721 | 15.0% | -0.2% | 13.9 |
| Textiles | 53 | 635.7 | 14.8% | 146.5% | 139,545 | 4.1% | 1.8% | 18.2 |
| Travel & Leisure | 4 | 16.0 | 0.4% | 110.8% | 20.926 | 0.6% | 0.8% | 25.0 |







BASL Daily Market Commentary

Monday, June 10, 2019

Hadi mansion (7th floor) 2, Dilkusha Commercial Area, Dhaka-1000 info@basl-bd.com, Tel- 9515826-2, www.basl-bd.com



| Most Active Stocks | | | | |
|--------------------|--------|------------|-------------------|-----------------|
| Scrip | Price | Change (%) | Turnover (BDT mn) | Turnover As (%) |
| UPGDCL | 364.2 | 3.3% | 233.6 | 5.4% |
| KPCL | 60.7 | 6.7% | 163.7 | 3.8% |
| BRACBANK | 64.2 | -0.5% | 147.0 | 3.4% |
| BATBC | 1413.6 | 2.2% | 133.6 | 3.1% |
| NATLIFEINS | 244.4 | 1.6% | 122.2 | 2.8% |
| AIL | 62.1 | 9.5% | 113.0 | 2.6% |
| BBSCABLES | 97.6 | 1.7% | 81.2 | 1.9% |
| JMISMDL | 385.6 | 5.3% | 78.4 | 1.8% |
| FORTUNE | 36.1 | -0.3% | 72.6 | 1.7% |
| AMANFEED | 46 | 4.5% | 65.2 | 1.5% |





| Market Leaders Composition | | | | |
|----------------------------|--------|------------|----------------------|--------------------|
| Scrip | Price | Change (%) | Market Cap. (BDT mn) | Market Cap. As (%) |
| GP | 355.8 | -0.2% | 480,437 | 14.3% |
| BATBC | 1413.6 | 2.2% | 254,448 | 7.6% |
| SQURPHARMA | 256.2 | 0.9% | 202,144 | 6.0% |
| UPGDCL | 364.2 | 3.3% | 174,483 | 5.2% |
| RENATA | 1177.3 | 0.9% | 94,815 | 2.8% |
| ICB | 118.5 | -1.0% | 82,675 | 2.5% |
| BRACBANK | 64.2 | -0.5% | 68,855 | 2.0% |
| LHBL | 40.9 | 2.0% | 47,500 | 1.4% |
| MARICO | 1460.1 | 1.9% | 45,993 | 1.4% |
| OLYMPIC | 229.7 | 1.2% | 45,926 | 1.4% |

| Upcoming Recor | d Date & AGM | date for Dividen | ds/Right Offering |
|----------------|--------------|------------------|-------------------|
| Scrip | Declaration | Record Date | AGM Date |
| NBL | 10%S | 16.06.2019 | 20.08.2019 |
| PURABIGEN | 12%S | 16.06.2019 | 18.07.2019 |
| ONEBANKLTD | 10%S | 16.06.2019 | 01.08.2019 |
| GLOBALINS | 5%S | 24.06.2019 | 03.08.2019 |

| Performances of World Stock Indices | | | | |
|-------------------------------------|-----------|-------------|--------|------------|
| Indices | Country | Index Value | Change | Change (%) |
| DJIA | USA | 24,682 | -45 | -0.2% |
| FTSE 100 | UK | 7,039 | -22 | -0.3% |
| SENSEX | India | 33,133 | -3 | 0.0% |
| Nikkei 225 | Japan | 21,592 | 211 | 1.0% |
| STI | Singapore | 3,507 | -4 | -0.1% |
| SSE Comp. | China | 3,266 | -15 | -0.5% |
| NASDAQ Co | USA | 7,345 | -19 | -0.3% |
| NYSE Comp. | USA | 12,684 | 20 | 0.2% |

Today's News Cut

MERCINS: Buy Confirmation of a Public Shareholder Director

Mr. Nurul Azim Sunny, one of the Directors (Public Shareholder Director) of the Company, has completed his buying of 8,62,277 shares of the Company at prevailing market price through Stock Exchange as per declaration disseminated on 28.05.2019.

| Comodity Prices | | | | |
|-----------------|--------|------------|---------|----------|
| Comodity | Latest | Change (%) | 52W-Low | 52W-High |
| Oil (\$/barrel) | 54.1 | 0.1% | 42.4 | 76.9 |
| Gold (\$/Ounce) | 1332.5 | -1.0% | 1167.0 | 1353.0 |

| Exchange Rates | | | | |
|----------------|------|-------|-------|------|
| USD | EURO | GBP | RUPEE | CAD |
| 84.1 | 95.1 | 106.8 | 1.2 | 58.6 |

*Considering current outstanding no. of shares; *Changes/ return has calculated based on the dividend adjusted price on record date * Change in price of stocks calculated with the previous close price and todays' close price. *PE excludes stocks with negetive earnings and Z catagory *Turnover includes block trade

Soruce: www.dsebd.org; www.bloomberg.com, www..finance.yahoo.com, http://money.cnn.com, https://fx-rate.net

BASL Daily Market Commentary

Monday, June 10, 2019

Hadi mansion (7th floor) 2, Dilkusha Commercial Area, Dhaka-1000 info@basl-bd.com. Tel- 9515826-2. www.basl-bd.com



Disclaimer

This document has been prepared by Bank Asia Securities Itd (BASL) based on publicly available data for information purpose only and does not solicit any action based on the material contained herein and should not be construed as an offer or solicitation to buy or sell or subscribe to any security. Neither BASL nor any of its directors, shareholders, member of the management or employee represents or warrants expressly or impliedly that the information or data of the sources used in the documents are genuine, accurate, complete, authentic and correct. However, all reasonable care has been taken to ensure the accuracy of the contents of this document. BASL or Research & Development Department will not take any responsibility for any decisions made based on the information herein. As this document has been made for the Traders of BASL and strongly prohibited for circulation to any clients, investors or any other persons from outside of BASL.

About Bank Asia Securities Ltd.

Bank Asia Securities Limited (BASL) is one of the leading full-service brokerage companies in Bangladesh. The company was formed in 2009 and running its operation as a majority owned subsidiary of Bank Asia Limited. BASL offers full-fledged standard brokerage services for retail, institutional and foreign clients with a dedicated team of skilled professionals. The company is currently providing the brokerage services under the membership of Dhaka Stock Exchange Limited (DSE).

BASL Research Team

| Mr. Shariful Alam Chowdhury | |
|--------------------------------|--|
| Head of Research & Investments | tushar@basl-bd.com, tusharbd@bloomberg.net |
| Mr. Shohidul Islam | |
| Research Analyst | shohidul@basl-bd.com, shohidulbd@bloomberg.net |
| Tanzin Naher | |
| Research Associate | Tanzin.naher@basl-bd.com |

BASL Networks

Research Associate

Head Office

Hadi Mansion (7th Floor) 2. Dilkusha Commercial Area Dhaka-1000 Phone: +88-02-9515826-

Fax: +88-02-9567884

Modhumita Extension Office

158-160 Modhumita Building (5th Floor) Motiiheel C/A. Dhaka-1000 Phone: +88-01819118893

Dhanmondi Branch

Meher Plaza (1st Floor), House # 13/A. Road # 05 Dhanmondi, Dhaka - 1207 Phone: +8802-8624874-5

Mirpur Branch

Nishi Plaza, plot # 01, Avenue-04. Section-06. Block-C Mirpur, Dhaka - 1216 Phone: +88-02-9013841

Phone: +88-02-8958371

Uttara Branch

House # 79/A, (4th Floor),

Road # 07, Sector # 04

Uttara Model Town,

Dhaka-1230

Banani Branch

Nur Empori, Plot # 77 (1st Floor), Road No # 11, Banani, Dhaka-1213

Phone: +8801716180767

Khulna Branch

28, Sir Iqbal Road (1st Floor) Khulna

Phone: +88-041-731208-9

For International Trade & Sales, please call at +8801993111666, +880 02 9515826, Ext:101 at Business hour. For further query, write to us at research@basl-bd.com.