BASL Daily Market Commentary

Sunday, November 25, 2018

Hadi mansion (7th floor) 2, Dilkusha Commercial Area, Dhaka-1000 info@basl-bd.com, Tel- 9515826-2, www.basl-bd.com



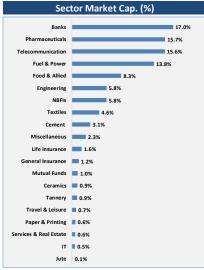
The DSE broad Index- DSEX closed in red today. The benchmark index decreased by 29.7 points or 0.6% and closed at 5276.2 points today. The blue-chip index DS30 and the shariah based index DSES both closed in red, closing to 1855.4 and 1221.1 respectively. Turnover stood at BDT million 5695 (USD 68.6 million), about 3.05% higher than the previous trading session's value. Most of the sectors witnessed bearish performance today. Jute sector (+4.2%) was the highest gainer followed by IT (+3.5%), Ceramics (+1.4%) respectively. Whereas Paper & Printing (-3.8%) was the highest loser and followed by NBFIs (-1.2%) and Bank (-0.9%) respectively. KPCL (-3.7%) was the highest traded share with a turnover of BDT 268.6 million followed by INTECH (-0.2%) and SKTRIMS (+0.4%) respectively. Banks sector has highest turnover of 17.0% in the market. ISNLD (+9.9%) was the today's top gainer

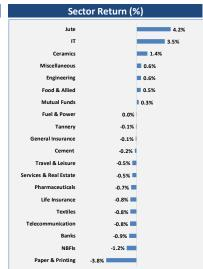


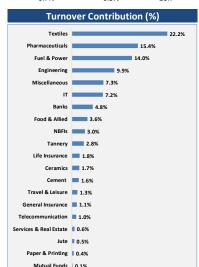
Index			Today	Last day	Change	Change (%)	YTD Change (%)
DSEX			5276.2	5306.0	-29.7	-0.6%	-15.5%
DSES			1221.1	1227.6	-6.5	-0.5%	-12.2%
DS30			1855.4	1869.0	-13.5	-0.7%	-18.7%
Total S	crips		Advanc	ed	Declined	Unchar	nged
330)		110		184	31	
Market India	cators	Today	Last day			Today	Last day
Market PE		14.54	14.64		Market RSI (14)	47.92	53.00
Market Stati	stics			Today	Last day	Change	Change (%)
Markat Can	Mn BDT		3,8	316,305	3,830,015	(13,709)	-0.36%
Market Cap	Mn USD			45,980	46,145	(165)	-0.36%
Turnover	Mn BDT			5,695	5,526	168	3.04%
	Mn USD			68.6	66.6	2.0	3.04%
Volume	Mn Share	!S		124.8	128.9	(4.1)	-3%

Market Summary

			Sector	r Review				
Sector Index	No. of Company	Turnover (mn)	(%) of Total Turnover	Turnover ∆ (%)	M.Cap (mn)	(%) of Total M.Cap	M.Cap Δ (%)	P/E (x)
Banks	30	263.7	4.8%	-31.3%	547,434	17.0%	-0.9%	9.8
Cement	7	86.4	1.6%	430.5%	99,871	3.1%	-0.2%	36.2
Ceramics	5	91.8	1.7%	0.5%	29,813	0.9%	1.4%	22.3
Engineering	35	539.8	9.9%	15.8%	187,299	5.8%	0.6%	15.7
Food & Allied	18	195.0	3.6%	-28.0%	266,399	8.3%	0.5%	23.1
Fuel & Power	18	763.0	14.0%	24.2%	443,783	13.8%	0.0%	10.9
General Insurance	35	60.1	1.1%	-2.9%	37,179	1.2%	-0.1%	11.2
IT	8	392.3	7.2%	40.1%	16,754	0.5%	3.5%	20.6
Jute	3	27.5	0.5%	-53.1%	3,251	0.1%	4.2%	145.5
Life Insurance	12	98.1	1.8%	55.0%	53,100	1.6%	-0.8%	n/m
Miscellaneous	12	398.2	7.3%	118.0%	75,036	2.3%	0.6%	22.5
Mutual Funds	36	7.7	0.1%	-23.1%	31,965	1.0%	0.3%	13.0
NBFIs	23	162.7	3.0%	-46.0%	187,240	5.8%	-1.2%	23.0
Paper & Printing	2	21.6	0.4%	-34.6%	18,995	0.6%	-3.8%	26.3
Pharmaceuticals	28	838.5	15.4%	-27.5%	504,288	15.7%	-0.7%	17.4
Services & Real Estate	4	31.6	0.6%	-8.2%	18,092	0.6%	-0.5%	12.8
Tannery	6	150.6	2.8%	302.9%	27,813	0.9%	-0.1%	15.7
Telecommunication	2	52.7	1.0%	-11.3%	502,203	15.6%	-0.8%	14.3
Textiles	48	1211.4	22.2%	-2.1%	147,577	4.6%	-0.8%	17.4
Travel & Leisure	4	69.2	1.3%	-18.2%	22,174	0.7%	-0.5%	26.7







BASL Daily Market Commentary

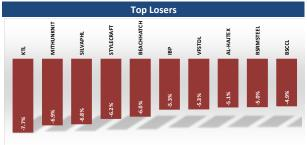
Sunday, November 25, 2018

Hadi mansion (7th floor) 2, Dilkusha Commercial Area, Dhaka-1000 info@basl-bd.com, Tel- 9515826-2, www.basl-bd.com



Most Active Stocks					
Scrip	Price	Change (%)	Turnover (BDT mn)	Turnover As (%)	
KPCL	68	-3.7%	268.6	4.9%	
INTECH	65.4	-0.2%	217.1	4.0%	
SKTRIMS	46.2	0.4%	209.7	3.8%	
SAIHAMCOT	27.4	9.2%	191.3	3.5%	
UPGDCL	306	0.1%	176.5	3.2%	
WATACHEM	496.4	6.6%	167.0	3.1%	
PTL	63.2	3.3%	144.5	2.6%	
KTL	30	-7.7%	140.6	2.6%	
SHEPHERD	44.9	6.1%	138.3	2.5%	
ITC	47.2	9.3%	130.5	2.4%	





Market Leaders Composition				
Scrip	Price	Change (%)	Market Cap. (BDT mn)	Market Cap. As (%)
GP	361.6	-0.7%	488,268	15.2%
SQURPHARMA	275.3	-1.0%	203,004	6.3%
BATBC	3376.1	0.9%	202,566	6.3%
UPGDCL	306	0.1%	146,601	4.6%
RENATA	1115.5	-1.1%	89,838	2.8%
ICB	113.5	-1.5%	79,186	2.5%
BRACBANK	71.1	-0.4%	76,255	2.4%
LHBL	41.7	-0.7%	48,429	1.5%
OLYMPIC	218.3	-1.4%	43,647	1.4%
SUMITPOWER	37.7	-1.6%	40,259	1.3%

Upcoming Record	d Date & AGM o	late for Dividen	ds/Right Offerings
Scrip	Declaration	Record Date	AGM Date
SQUARETEXT	20%C 5%S	27.11.2018	20.12.2018
SQUARETEXT	20%C 5%S	27.11.2018	20.12.2018
SQURPHARMA	36%C 7%S	27.11.2018	20.12.2018
AMANFEED	20%C 10% S	25.11.2018	19.12.2018
GEMINISEA	15%S	20.11.2018	13.12.2018
HRTEX	10%C	28.11.2018	23.01.2019
GHAIL	10%S	19.11.2018	19.12.2018
MLDYEING	20%S	22.11.2018	29.12.2018
BXPHARMA	12.5%C	26.11.2018	22.12.2018

ngs		Perform	nances of World Sto	ck Indices	
	Indices	Country	Index Value	Change	Change (%)
	DJIA	USA	24,682	-45	-0.2%
	FTSE 100	UK	7,039	-22	-0.3%
	SENSEX	India	33,133	-3	0.0%
	Nikkei 225	Japan	21,592	211	1.0%
	STI	Singapore	3,507	-4	-0.1%
	SSE Comp.	China	3,266	-15	-0.5%
	NASDAQ Co	USA	7,345	-19	-0.3%
	NYSE Comp.	USA	12,684	20	0.2%

Today's News Cut

AMCL(PRAN): Dividend Declaration

The Board of Directors has recommended 32% cash dividend for the year ended on June 30, 2018. Date of AGM: 22.12.2018, Time: 9:30 AM, Venue: FUZI Trade Centre, Cha 87/C, Progoti Soroni, Uttar Badda, Dhaka-1212. Record Date: 13.12.2018. The Company has also reported EPS of Tk. 6.94, NAV per share of Tk. 75.39 and NOCFPS of Tk. 27.86 for the year ended on June 30, 2018 as against Tk. 6.87, Tk. 71.72 and Tk. 28.25 respectively for the same period of the previous year.

ARAMITCEM: Credit Rating Result

Credit Rating Information and Services Limited (CRISL) has rated the Company as "BBB+" in the long term and "ST-4" in the short term along with negative outlook in consideration of its audited financials up to June 30, 2018, unaudited financials up to September 30, 2018 and other relevant quantitative as well as qualitative information up to the date of rating declaration.

Comodity Prices					
Comodity	Latest	Change (%)	52W-Low	52W-High	
Oil (\$/barrel)	50.4	-0.1%	50.2	76.9	
Gold (\$/Ounce)	1223.4	0.0%	1167.0	1369.0	

Exchange Rates						
USD	EURO	GBP	RUPEE	CAD		
83.9	95.2	107.6	1.2	60.7		

*Considering current outstanding no. of shares; *Changes/ return has calculated based on the dividend adjusted price on record date * Change in price of stocks calculated with the previous close price and todays' close price. *PE excludes stocks with negetive earnings and Z catagory *Turnover includes block trade

BASL Daily Market Commentary

Sunday, November 25, 2018

Hadi mansion (7th floor) 2, Dilkusha Commercial Area, Dhaka-1000 info@basl-bd.com, Tel- 9515826-2, www.basl-bd.com



Disclaimer

This document has been prepared by Bank Asia Securities Itd (BASL) based on publicly available data for information purpose only and does not solicit any action based on the material contained herein and should not be construed as an offer or solicitation to buy or sell or subscribe to any security. Neither BASL nor any of its directors, shareholders, member of the management or employee represents or warrants expressly or impliedly that the information or data of the sources used in the documents are genuine, accurate, complete, authentic and correct. However, all reasonable care has been taken to ensure the accuracy of the contents of this document. BASL or Research & Development Department will not take any responsibility for any decisions made based on the information herein. As this document has been made for the Traders of BASL and strongly prohibited for circulation to any clients, investors or any other persons from outside of BASL.

About Bank Asia Securities (BASL)

Bank Asia Securities Limited (BASL) is one of the leading full-service brokerage companies in Bangladesh. The company was formed in 2009 and running its operation as a majority owned subsidiary of Bank Asia Limited. BASL offers full-fledged standard brokerage services for retail, institutional and foreign clients with a dedicated team of skilled professionals. The company is currently providing the brokerage services under the membership of Dhaka Stock Exchange Limited (DSE).

BASL Research Team

Mr. Shariful Alam Chowdhury	
Head of Research & Investments	tushar@basl-bd.com, tusharbd@bloomberg.net
Mr. Shohidul Islam	
Research Analyst	shohidul@basl-bd.com, shohidulbd@bloomberg.net
Mr. Monir Hossain	
Research Associate	monir@basl-bd.com
Tanzin Naher	
Research Associate	Tanzin.naher@basl-bd.com

BASL Networks

Head Office

Hadi Mansion (7th Floor)
2, Dilkusha Commercial
Area
Dhaka-1000
Phone: +88-02-9515826-

Fax: +88-02-9567884

Modhumita Extension Office

158-160 Modhumita Building (5th Floor) Motijheel C/A, Dhaka-1000 Phone: +88-01819118893

Dhanmondi Branch

Meher Plaza (1st Floor), House # 13/A, Road # 05 Dhanmondi, Dhaka - 1207 Phone: +8802-8624874-5

Mirpur Branch

Nishi Plaza, plot # 01, Avenue-04, Section-06, Block-C Mirpur, Dhaka - 1216

Phone: +88-02-9013841

Uttara Branch Banani Branch

House # 79/A, (4th Floor),
Road # 07, Sector # 04
Uttara Model Town,
Dhaka-1230

Nur Empori, Plot # 77 (1st Floor), Road No # 11,
Banani,
Dhaka-1213

Phone: +88-02-8958371

Phone: +8801716180767

Khulna Branch

28, Sir Iqbal Road (1st Floor) Khulna

Phone: +88-041-731208-9

For International Trade & Sales, please contact **Mr. Sumon Das, Chief Executive Officer**. Please call at +8801993111666, +880 02 9515826, Ext:101 at Business hour. <u>For further</u> auery, write to us at research@basl-bd.com.